

MAIN FACTS ABOUT US

MAIN FACTS ABOUT US:

We are the largest social sciences university in Lithuania and offer studies for a quality life in a time of rapidly changing professional needs and challenges.



UNIVERSITY VISION

An open, progressive, dynamic and harmonious academic community, a leader in social sciences in the European higher education space.



UNIVERSITY MISSION

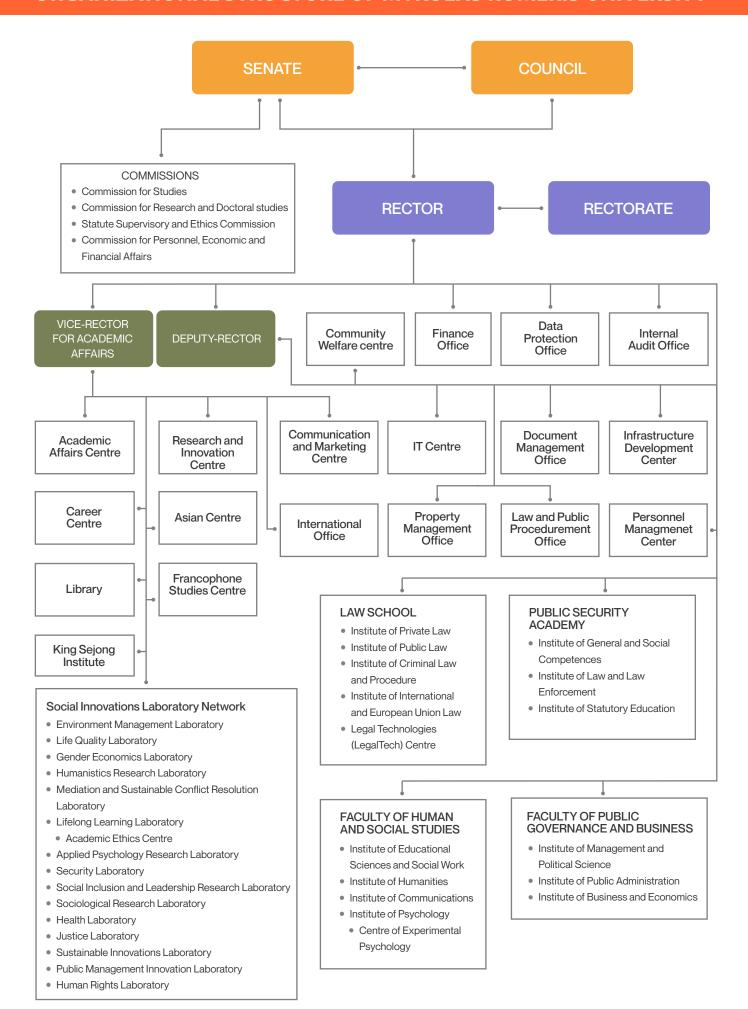
To strengthen the democratic state of Lithuania, to promote harmonious, innovative science-based societal progress, to develop free, creative, responsible, critical-thinking and lifelong learning personalities, to open paths to personal and professional success for every member of the community.



OUR IDENTITY

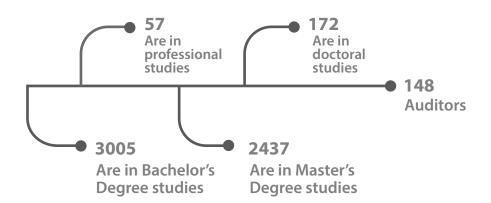
A dynamic and international university for people, society and the state.

ORGANIZATIONAL STRUCTURE OF MYKOLAS ROMERIS UNIVERSITY



THE MAIN MRU NUMBERS FOR 2022:

THERE ARE
5819
STUDENTS AND
COURSE AUDITORS
STUDYING AT THE
UNIVERSITY



3005
IN BACHELOR'S
DEGREE STUDIES

OF THE 3005 IN BACHELOR'S DEGREE PROGRAMMES, 1033 OF STUDENTS ARE IN STATE-FINANCED STUDIES

2437
IN MASTER'S
DEGREE STUDIES

OF THE 2437 IN MASTER'S DEGREE PROGRAMMES, 881 OF STUDENTS ARE IN STATE-FINANCED STUDIES

IN PROFESSIONAL STUDIES

OF THE 57 IN PROFESSIONAL STUDIES, 31 OF STUDENTS ARE IN STATE-FINANCED STUDIES,

172
IN DOCTORAL STUDIES

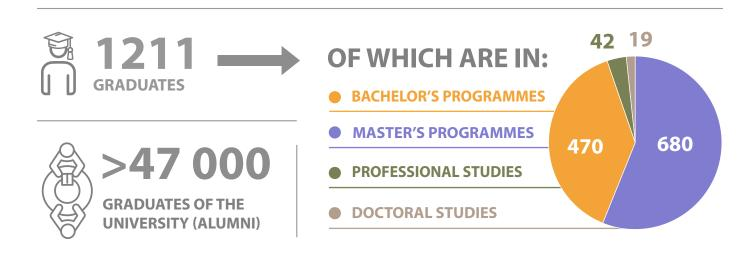
OF THE 172 IN DOCTORAL PROGRAMMES,
164 OF THEM ARE IN STATE-FINANCED STUDIES

TOTAL NUMBER OF STUDENTS: 5671

OF THESE, 2082 ARE IN STATE-FINANCED STUDIES

OF THESE, 694 DEGREE-SEEKING STUDENTS ARE FROM ABROAD (12,24%)

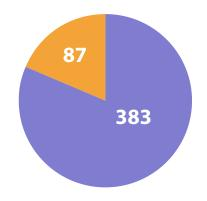
MAIN MRU NUMBERS FOR 2022:



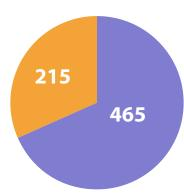


STATE NON-FINANCED PROGRAMMES

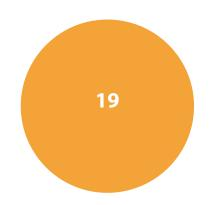
OF THE 470 GRADUATES OF BACHELOR'S DEGREE PROGRAMMES:



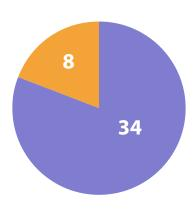
OF THE 680 GRADUATES OF MASTER'S DEGREE PROGRAMMES:



OF THE 19 DOCTORAL GRADS:



OF THE 42 PROFESSIONAL STUDIES GRADUATES:



MAIN MRU NUMBERS FOR 2022:

429 LECTURERS AND RESEARCHERS

OF WHICH:



43% MEN



57%



69%

HAVE A DOCTORS DEGREE

229

ADMINISTRATIVE STAFF AND OTHER EMPLOYEES



35%



65%



44 YRS.

THE AVERAGE AGE OF LECTURERS AND RESEARCHERS IS 44 YRS.